




Power Metal Strip[®] Resistors, Low Value (down to 0.001 Ω), Surface Mount



FEATURES

- Molded high temperature encapsulation
- Improved thermal management incorporated into design



 Ideal for all types of current sensing, voltage division and pulse applications including switching and linear power supplies, instrumentation, power amplifiers



• Proprietary processing technique produces extremely low resistance values (down to $0.001~\Omega$)

RoHS*
compliant
GREEN

<u>(5-2008)</u>

- All welded construction
- Solid metal nickel-chrome or manganese-copper alloy resistive element with low TCR (< 20 ppm/°C)
- Solderable terminations
- Very low inductance 0.5 nH to 5 nH
- Excellent frequency response to 50 MHz
- Low thermal EMF (< 3 µV/°C)
- Integral heat sink not utilized for resistance values less than 0.0075 Ω
- Material categorization: For definitions of compliance please see <u>www.vishav.com/doc?99912</u>

Note

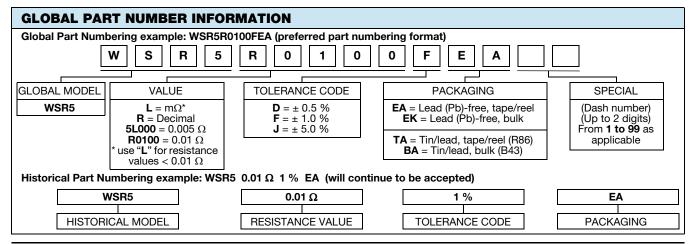
* Lead (Pb)-containing terminations are not RoHS-compliant. Exemptions may apply.

STANDARD ELECTRICAL SPECIFICATIONS					
GLOBAL MODEL	SIZE	POWER RATING P _{70 °C} W	RESISTANCE VALUE RANGE Ω		WEIGHT (typical)
WIODEL			Tol. ± 0.5 %	Tol. ± 1.0 %	g/1000 pieces
WSR5	4527	5.0 ⁽¹⁾	0.01 to 0.3	0.001 to 0.3	476

Notes

- Part marking: DALE, model, value, tolerance, date code.
- ⁽¹⁾ The WSR5 is rated at 5 W with terminal temperature maintained \leq 120 °C.

TECHNICAL SPECIFICATIONS				
PARAMETER	UNIT	WSR5 RESISTOR CHARACTERISTICS		
Temperature coefficient	ppm/°C	\pm 75 for 0.01 Ω to 0.3 Ω ; \pm 110 for 0.005 Ω to 0.0099 Ω ; \pm 300 for 0.004 Ω to 0.0049 Ω ; \pm 450 for 0.003 Ω to 0.0039 Ω ; \pm 600 for 0.002 Ω to 0.0029 Ω ; \pm 750 for 0.001 Ω to 0.0019 Ω		
Dielectric withstanding voltage	V _{AC}	> 500		
Insulation resistance	Ω	> 109		
Operating temperature range	°C	- 65 to + 275		
Maximum working voltage	V	(P x R) ^{1/2}		

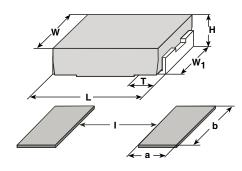


Revision: 31-Jul-12 Document Number: 31059





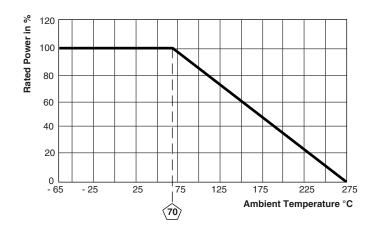
DIMENSIONS



MODEL	DIMENSIONS in inches (millimeters)				
	L	Н	Т	W	W ₁
WSR5	0.455 ± 0.032 (11.56 ± 0.813)				

MODEL	SOLDER PAD DIMENSIONS in inches (millimeters)			
MODEL	а	b	I	
WSR5	0.155 (3.94)	0.230 (5.84)	0.205 (5.21)	

DERATING



PERFORMANCES				
TEST	CONDITIONS OF TEST	TEST LIMITS		
Thermal shock	- 55 °C to + 150 °C, 1000 cycles, 15 min at each extreme	\pm (0.5 % + 0.0005 Ω) ΔR		
Short time overload	3 x rated power for 5 s	± (2.0 % + 0.0005 Ω) ΔR		
Low temperature storage	- 65 °C for 24 h	± (0.5 % + 0.0005 Ω) ΔR		
High temperature exposure	1000 h at + 275 °C	± (1.0 % + 0.0005 Ω) ΔR		
Bias humidity	+ 85 °C, 85 % RH, 10 % bias, 1000 h	± (0.5 % + 0.0005 Ω) ΔR		
Mechanical shock	100 g's for 6 ms, 5 pulses	± (0.5 % + 0.0005 Ω) ΔR		
Vibration	Frequency varied 10 Hz to 2000 Hz in 1 min, 3 directions, 12 h	± (0.5 % + 0.0005 Ω) ΔR		
Load life	1000 h at 70 °C	± (2.0 % + 0.0005 Ω) ΔR		
Resistance to solder heat	260 ± 3 °C 10 s to 12 s dwell, 25 mm/s emergence	± (0.5 % + 0.0005 Ω) ΔR		
Moisture resistance	MIL-STD-202, method 106, 0 % power, 7a and 7b not required	± (0.5 % + 0.0005 Ω) ΔR		

PACKAGING					
MODEL	REEL				
MODEL	TAPE WIDTH	DIAMETER	PIECES/REEL	CODE	
WSR5	24 mm/embossed plastic	330 mm/13"	1500	EA	

Note

• Embossed Carrier Tape per EIA-481.



Legal Disclaimer Notice

Vishay

Disclaimer

ALL PRODUCT, PRODUCT SPECIFICATIONS AND DATA ARE SUBJECT TO CHANGE WITHOUT NOTICE TO IMPROVE RELIABILITY, FUNCTION OR DESIGN OR OTHERWISE.

Vishay Intertechnology, Inc., its affiliates, agents, and employees, and all persons acting on its or their behalf (collectively, "Vishay"), disclaim any and all liability for any errors, inaccuracies or incompleteness contained in any datasheet or in any other disclosure relating to any product.

Vishay makes no warranty, representation or guarantee regarding the suitability of the products for any particular purpose or the continuing production of any product. To the maximum extent permitted by applicable law, Vishay disclaims (i) any and all liability arising out of the application or use of any product, (ii) any and all liability, including without limitation special, consequential or incidental damages, and (iii) any and all implied warranties, including warranties of fitness for particular purpose, non-infringement and merchantability.

Statements regarding the suitability of products for certain types of applications are based on Vishay's knowledge of typical requirements that are often placed on Vishay products in generic applications. Such statements are not binding statements about the suitability of products for a particular application. It is the customer's responsibility to validate that a particular product with the properties described in the product specification is suitable for use in a particular application. Parameters provided in datasheets and/or specifications may vary in different applications and performance may vary over time. All operating parameters, including typical parameters, must be validated for each customer application by the customer's technical experts. Product specifications do not expand or otherwise modify Vishay's terms and conditions of purchase, including but not limited to the warranty expressed therein.

Except as expressly indicated in writing, Vishay products are not designed for use in medical, life-saving, or life-sustaining applications or for any other application in which the failure of the Vishay product could result in personal injury or death. Customers using or selling Vishay products not expressly indicated for use in such applications do so at their own risk. Please contact authorized Vishay personnel to obtain written terms and conditions regarding products designed for such applications.

No license, express or implied, by estoppel or otherwise, to any intellectual property rights is granted by this document or by any conduct of Vishay. Product names and markings noted herein may be trademarks of their respective owners.

Material Category Policy

Vishay Intertechnology, Inc. hereby certifies that all its products that are identified as RoHS-Compliant fulfill the definitions and restrictions defined under Directive 2011/65/EU of The European Parliament and of the Council of June 8, 2011 on the restriction of the use of certain hazardous substances in electrical and electronic equipment (EEE) - recast, unless otherwise specified as non-compliant.

Please note that some Vishay documentation may still make reference to RoHS Directive 2002/95/EC. We confirm that all the products identified as being compliant to Directive 2002/95/EC conform to Directive 2011/65/EU.

Vishay Intertechnology, Inc. hereby certifies that all its products that are identified as Halogen-Free follow Halogen-Free requirements as per JEDEC JS709A standards. Please note that some Vishay documentation may still make reference to the IEC 61249-2-21 definition. We confirm that all the products identified as being compliant to IEC 61249-2-21 conform to JEDEC JS709A standards.

Revision: 02-Oct-12 Document Number: 91000