Industrial Bus TD5(3)21S485H-A Series

MORNSUN[®]

Single high-speed RS485 isolated transceiver module (automatic switching), SMD package



FEATURES

- Small size, SMD package
- Integrated highly efficient isolated DC-DC converter
 - Automatic send and receive data function
- High baud rate of up to 500kbps
- Two-port isolation test voltage (3.0kVDC)
- Operating ambient temperature range: -40 $^{\circ}$ C to +85 $^{\circ}$ C
- The bus supports maximum 128 nodes
- Set isolation and ESD bus protection in one
- EN60950 approval

The main function of the TD321S485H-A / TD521S485H-A series is to convert a logic level signal into isolated RS485 differential level signals. The special integrated IC technology of the RS485 transceiver achieves isolation between the power supply and the signal lines isolation, does RS485 communication and protects the bus all in one and the same module. The product's isolated power supply withstands a test voltage of up to 3000VDC. In addition, the product features an automatic switching function, that no longer requires the need to pass through the node to send and receive control signals, which to a certain extent, reduces the design complexity. The Products are using pick and place SMD technology, thus enabling the use of fully automated processing. Also, they can easily be embedded in the user's end equipment, to achieve fully functional RS485 network connections.

Selection Guide								
Certification	Part No.	Mark	Power input (VDC)	Baud rate (bps)	Static Current (mA)	Max. Operating Current (mA)	lsolated power output (typ.)(VDC)	Number of Nodes
<u>сг</u>	TD321S485H-A	321SRHA	3.15-3.45	500k	37	90	5	128
CE	TD521S485H-A	521SRHA	4.75-5.25	500k	40	90	5	128

Absolute Limits						
Item	Operating Conditions	Min.	Тур.	Max.	Unit	
	3.3V series	-0.7		5		
Input Surge Voltage (1sec.max.)	5.0V series	-0.7		7	VDC	
Pin Soldering Temperature	Soldering time 10s max.			300	°C	
Reflow Soldering Temperature			Peak temp. \leq 245°C, duration \leq 60s max.at 217°C. For details, please refer to IPC/JEDEC J-STD-020D.			

3.3V Input Specifications							
ltem		Symbol	Min.	Тур.	Max.	Unit	
Power Supply Input Voltage		VCC	3.15	3.3	3.45		
TVD Legie Leviel	High-level	Vih	0.7Vcc	3.3	3.6	VDC	
TXD Logic Level	Low-level	VIL	0		0.8		
	High-level	Voh	Vcc-0.4	3.1			
RXD Logic Level	Low-level	Vol	0	0.2	0.4		
TXD Drive Current		lr .	2		-		
RXD Output Current Serial Interface		lr			10	mA	
		Compatible with + 3.3 V UART interface only	,				

	pecificatio								
ltem		Symbol	Min.	Тур.	Max.	Unit			
Power Supply Input Voltage		VCC	4.75	5	5.25				
TVD Logic Lovel	High-level	Vih	0.7Vcc	5	5.5	VDC			
TXD Logic Level	Low-level	VIL	0		0.8				
	High-level	Voн	Vcc-0.4	4.8					
RXD Logic Level	Low-level	Vol	0	0.2	0.4				
TXD Drive Current		Г	2						
RXD Output Current		IR			10	mA			
Serial Interface		Compatible with + 5 V UART interface only							

MORNSUN[®]

MORNSUN GUANGZHOU SCIENCE & TECHNOLOGY CO., LTD.

2018.11.26-A/1 Page 1 of 5

MORNSUN Guangzhou Science & Technology Co., Ltd. reserves the copyright and right of final interpretation

Industrial Bus

TD5(3)21S485H-A Series

MORNSUN®

Transmission Specifications						
ltem		Symbol	Min.	Тур.	Max.	Unit
Derter Delen (TXD Transmitter Delay	tτ			250	
Data Delay	RXD Receiver Delay	tr.			110	ns

Item	Symbol	Min.	Тур.	Max.	Unit
Difference Level	Vaiifia, No load	1.5			VDC
Difference Input Impedance	-7V≪Vсм≪+12V	96			ko
Built-in pull-down resistor			47		kΩ
Isolation power output voltage*	Nominal input voltage	4.9	5	5.3	VDC
Bus Interface Protection		ESD protection			

Truth Table Specifications						
Transceiver Control		Input		Output		
	CON	TXD	Α	В	RXD	
Send status		1	1	0	1	
		0	0	1	1	
	CON	VA-VB	RXD			
		≥-10mV	1			
Receive status ^{0}		≤-200mV	0			
		-200mV <va-vb<-10mv< td=""><td></td><td>Undefined state</td><td>)</td></va-vb<-10mv<>		Undefined state)	

Note: $\ensuremath{\widehat{}}\xspace$ Receiving threshold varies with Vcc will produce subtle error.

General Specifications		
Item	Operating Conditions	Value
Isolation Test	Electric Strength Test for 1 minute, leakage current <1mA	3000VDC
Insulation Resistance	At 500VDC	1000MΩ (input-output)
Operating Temperature		-40 ℃ to +85℃
Transportation and Storage Temperature		-50℃ to +105℃
Operating Humidity	Non-condensing	10% - 90%
Safety Standard		
Safety Certification		EN60950
Safety Class		CLASS III

Mechanical Specifications		
Dimensions	SMD10	
Weight	1.9g (Тур.)	
Cooling Method	Free air convection	

Electromag	Electromagnetic Compatibility (EMC)					
Emissions	CE	CISPR32/EN55032	CLASS A (see Fig. 3)			
	ESD	IEC/EN 61000-4-2	Contact ±4kV (A, B port)	Perf. Criteria B		
		IEC/EN 61000-4-2	Contact ±8kV (see Fig.2, A, B port)	Perf. Criteria B		
Immunity	EFT	IEC/EN 61000-4-4	±2kV (see Fig.2, A, B port)	Perf. Criteria B		
intinticitity	Surgo	IEC/EN 61000-4-5	±2kV (without external components, A, B port)	Perf. Criteria B		
	Surge	IEC/EN 61000-4-5	±4kV (see Fig.2, A, B port)	Perf. Criteria B		
	CS	IEC/EN 61000-4-6	3Vr.m.s	Perf. Criteria A		

MORNSUN[®]

MORNSUN GUANGZHOU SCIENCE & TECHNOLOGY CO., LTD.

2018.11.26-A/1 Page 2 of 5

MORNSUN Guangzhou Science & Technology Co., Ltd. reserves the copyright and right of final interpretation

Industrial Bus TD5(3)21S485H-A Series

MORNSU

Application Precautions

- 1. Carefully read and follow the instructions before use; contact our technical support if you have any question;
- 2. Do not use the product in hazardous areas;
- 3. Use only DC power supply source for this product. 220V AC power supply is prohibited;
- It is strictly forbidden to disassemble the product privately in order to avoid product failure or malfunction. 4.

After-sales service

- Factory inspection and quality control are strictly enforced before shipping any product; please contact your local representative or our technical support if you experience any abnormal operation or possible failure of the module;
- The products have a 3-year warranty period, from the date of shipment. The product will be repaired or exchanged free of charge 2. within the warranty period for any quality problem that occurs under normal use.

Applied circuit

Refer to the RS485 Isolated Industrial Bus Interface Module Application Manual.

Design Reference

1. Typical application circuit

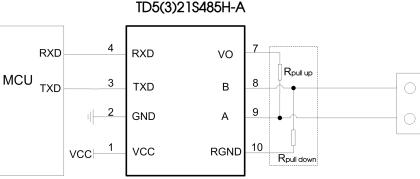
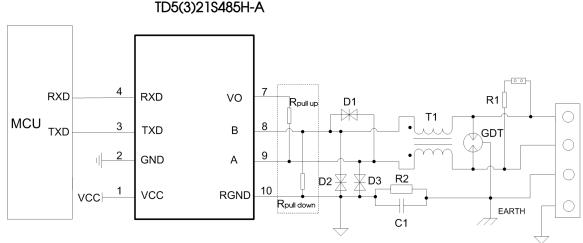


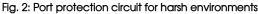
Fig. 1: Typical application

Figure 1 shows a typical connection circuit for the isolated transceiver module TD321S485H-A and TD521S485H-A. The TD521S485H-A module's power supply must be 5V and match the module's TXD and RXD pin interface level of 5V (not supporting any 3.3V system levels). Accordingly, TD321S485H-A module's power supply must be 3.3V and match the module's TXD and RXD pin interface level of 3.3V (not supporting any 5V system levels).

The module has a built-in 47k Ω pull-down resistor, which under normal circumstances meets the demand for the use of internal pull-up and pull-down resistors. Depending on the actual circuit, the use of additional external R pull-up and R pull-down resistor may be chosen.

2. Recommended port protection circuit





Note: Ground shield of twisted wire pair reliably.



MORNSUN GUANGZHOU SCIENCE & TECHNOLOGY CO.,LTD.

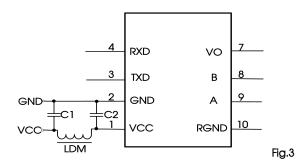
Industrial Bus TD5(3)21S485H-A Series



Recommended components and values:

Component	Recommended part, value	Component	Recommended part, value					
RI	120 Ω	R2	1 Μ Ω					
C1	InF, 2kV	DI	SMBJ12CA					
TI	ACM2520-301-2P	D2, D3	SMBJ6.5CA					
GDT	S30-A90X	Rpull up, Rpull down	Select matching network resistance appropriately					

As the modules internal A / B lines come with its own ESD protection, which generally satisfy most application environments without the need for additional ESD protection devices, as shown in the typical circuit in Figure 1. For harsh and noisy application environments such as motors, high voltage/current switches, lightning and similar however, we recommended that the user protects the module's A / B lines with additional measures and external components such as TVS tube, common mode inductors, Gas discharge tube, shielded twisted pair of wires with the same single network Earth point. Figure 2 shows our recommended circuit diagram for such type of applications with components and values given in the table above. This recommendation is for reference only and may have to be adapted accordingly with appropriate component values in order to match the actual situation and application.



Component	Recommended part, value
C1, C2	1uF/16V
LDM	CD43-12uH

3. Precautions

1) Hot swapping is not supported.

2) TD521S485H-A is for 5V TTL level only (not compatible with 3.3V TTL level); TD321S485H-A is for 3.3V TTL level only (not compatible with 5V).
3) Pin5, 6 are not drawn. Please leave pin 10 open if unused.

4) We recommend using a shielded twisted pair of wires for the Data transmission line and using same single point earth connection for each of the networks.

5) Reference the truth table characteristics: When the A / B line differential voltage of the series of embedded isolated RS-485 transceiver module is \geq -10mV, the modules receiving level is high and when the A / B line differential voltage is \leq -200mV the modules receiving level is low; the modules receiving level is undefined when the A / B line differential voltage is greater than -200mV but less than -10mV, so the design is to ensure that the module will not be receiving this state. Depending on the actual situation, it is up to the user of the RS-485 network design or application to decide whether to add a 120 Ω termination resistor. Avoiding data communication errors: Regardless if the RS-485 network is static or dynamic, it is essential to avoid that the differential voltage of A / B line ever comes between -200mV and -10mV.

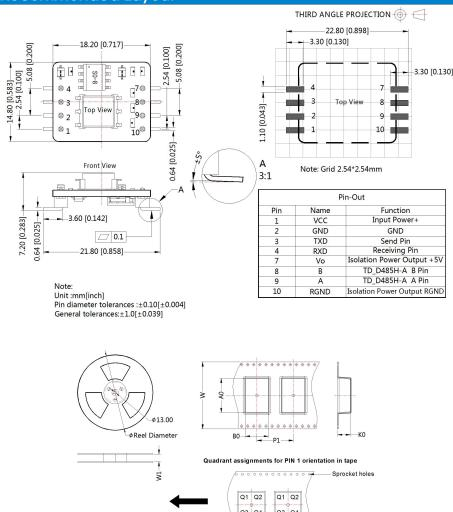
4. For additional information, please refer to our application note on www.mornsun-power.com



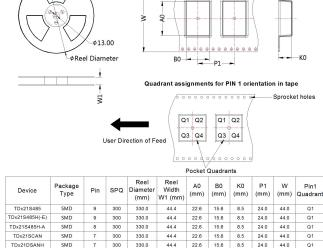
MORNSUN GUANGZHOU SCIENCE & TECHNOLOGY CO., LTD.

Dimensions and Recommended Layout

MORNSUN[®]



Package diagram:



Notes:

- For additional information on Product Packaging please refer to www.mornsun-power.com. The Packaging bag number: 58240012; 1.
- Unless otherwise specified, parameters in this datasheet were measured under the conditions of Ta=25°C, humidity<75%RH with nominal 2. input voltage and rated output load;
- There may be slight colour difference on the surface of the PCB, which is normal and does not affect product use; 3.
- 4. All index testing methods in this datasheet are based on Company's corporate standards;
- The above are the performance indicators of the product models listed in this datasheet. Some indicators of non-standard models will 5. exceed the above requirements. For details, please contact our technical staff;
- We can provide product customization service; 6.
- Products are related to laws and regulations: see "Features" and "EMC"; 7.
- 8. Our products shall be classified according to ISO14001 and related environmental laws and regulations, and shall be handled by qualified units.

MORNSUN Guangzhou Science & Technology Co., Ltd.

Address: No. 5, Kehui St. 1, Kehui Development Center, Science Ave., Guangzhou Science City, Luogang District, Guangzhou, P. R. China Tel: 86-20-38601850 Fax: 86-20-38601272 E-mail: sales@mornsun.cn

MORNSUN[®]

MORNSUN GUANGZHOU SCIENCE & TECHNOLOGY CO.,LTD.

2018.11.26-A/1 Page 5 of 5

MORNSUN Guangzhou Science & Technology Co., Ltd. reserves the copyright and right of final interpretation