

SHENZHEN BREE LIGHTING Co., LIMITED Bld. M & J, Maoyuan Industrial Park, Zhangkengjing, Guanlan, Baoan, Shenzhen, Guangdong, China

Bld. M & J, Maoyuan Industrial Park, Zhangkengjing, Guanlan, Baoan, Shenzhen, Guangdong,
Tel: +86-755-29739398/29676092 Fax: +86-755-89328498
E-mail: sales@breelighting.com Web: www.breegroup.com

	E man dare	23 @ Di Congritti i	9.00111	WWW.DI	oogroup.com					
< Specifications. >							Versi	on:A0		
(PIC) Model No.	BR-EI 100V	V-01(ID:VA)								
Photoelectric Spec	DICT E1000	V OI(ID.VA)								
Item	Power	Input Voltage	Input Frequency	Leds	Power Factor	LuminousFlux	Beam Angle	Weight		
BR-FL100W-01(ID:VA)	100W	AC100-240V	50/60HZ	SMD5730	>0.9	10000 Lm	120°	3.74kg		
Light Source Spec										
LED Type	SMD5730									
Color Accuracy(CRI)	CRI>70									
Color	WW(3000-3500K) NW (4000-4500K) CW(5000-6500K)									
Environment Spec.										
Operational Temperature Range	-20~50 ℃									
Preservation Temperature Range	-40~60 ℃									
Operational Humidity Range	95% Rh or below(@-20°C-50°C)									
Installation Area	Outdoor:IP65(Roadway, Pathway, Sidewalk,etc)									
Lifespan	2 Years									
Certification standard	•									

Certification standard











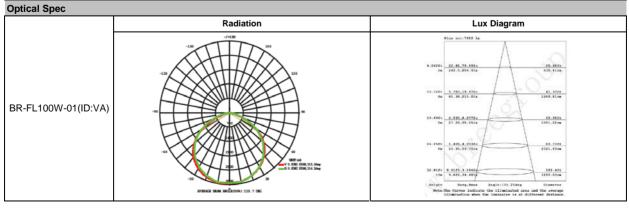






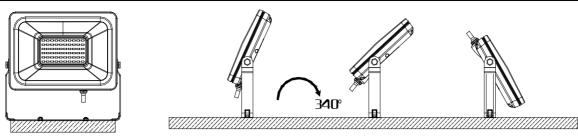


BR-FL100W-01(ID:VA) 354.46 48.00 1.143.50 1.143.50 1.163.50



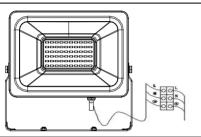


1.Install the LED Floodlight onto the wall or ground, punch hole on the wall orground, prepare the expansion screw, and then fasten the floodlight . First, adujust the angle you need, finally fasten the floodlights with screws



2.Connect the power wire from the Main lineto the power wire of the lamp,and then make treatment for water reistance. Pls note that the Brown color wire is Live wire,Blue wire is Null line,the yellow and green wire is

3. Turn on the power supply to ensuer the light is working, Installed.



Attention

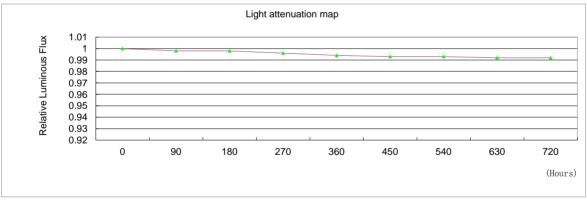
- 1.Please turn off the power supply befor installation or changing assembly parts.
- 2. The input voltage and the lamp should be adapted. After connecting the power line, please make sure the wiring section is insulated. 3. Non-professionals, must not install or dismantle the lamps.
- 4.All the lights during installation and in use should not be put with glass cover vertically upside.

Packing Spec

Item	В	ОХ		Carton			
item	Measurement (mm)	Gross weight	Pcs/box	Measurement(mm)	Gross weight	Pcs/carton	
BR-FL100W-01(ID:VA)	L385*W275*H80	3.74kg	1	L405*W295*H350	16.9kg	4	

Remarks:

- 1.White light series: WW (3000-3500K) NW (4000-4500K) CW (5000-6500K)
- 2.Luminous flux tolerance for ±10%
- 3. Products shall be subject to any changes without prior notices.



Through the 720H accelerated aging test,high and low temperature prediction in the rated under the working conditions after 25000H, will provide an average 70% optic maintenance ratio(L70).